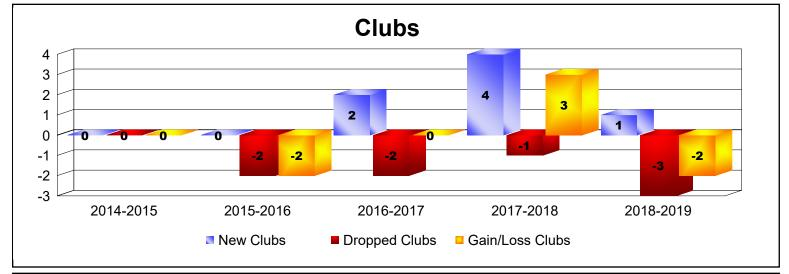
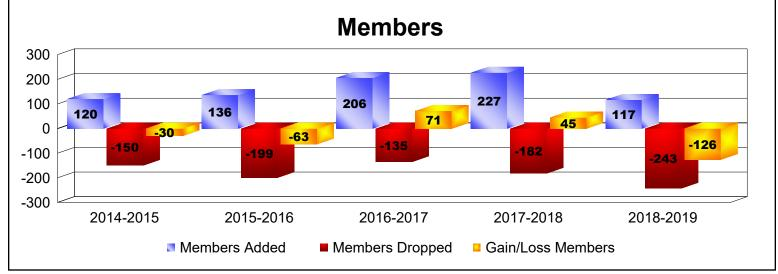
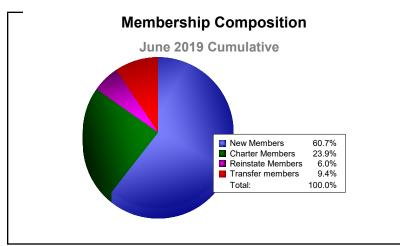
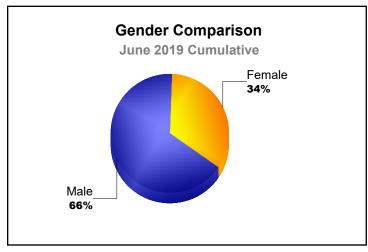
District 26 M5 As of June 2019 Cumulative

Year	New Clubs	Dropped Clubs	Gain/ Loss Clubs	New Members	Charter Members	Reinstate Members	Transfer Members	Total Member Added	Total Members Dropped	Gain/ Loss Members
2014-2015	0	0	0	106	3	6	5	120	-150	-30
2015-2016	0	-2	-2	102	5	6	23	136	-199	-63
2016-2017	2	-2	0	126	69	5	6	206	-135	71
2017-2018	4	-1	3	104	109	7	7	227	-182	45
2018-2019	1	-3	-2	71	28	7	11	117	-243	-126
Average	1	-2	0	102	43	6	10	161	-182	-21









MBR0065 Page 1 of 1 10/23/2019 1:29:20PM